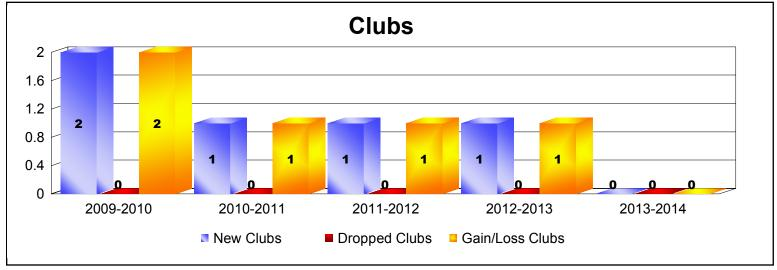
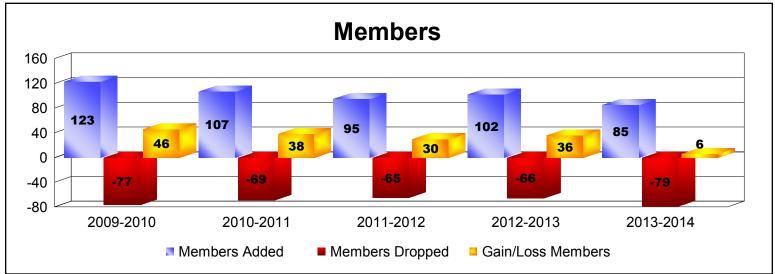
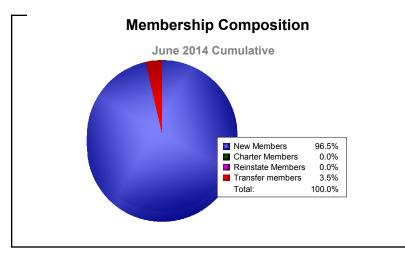
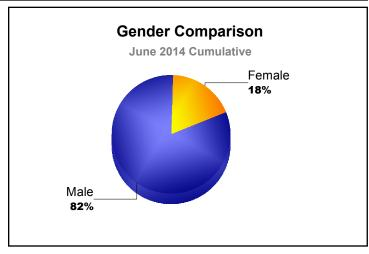
District 1110M As of June 2014 Cumulative

Year	New Clubs	Dropped Clubs	Gain/ Loss Clubs	New Members	Charter Members	Reinstate Members	Transfer Members	Total Member Added	Total Members Dropped	Gain/ Loss Members
2009-2010	2	0	2	75	43	1	4	123	-77	46
2010-2011	1	0	1	79	27	1	0	107	-69	38
2011-2012	1	0	1	71	22	1	1	95	-65	30
2012-2013	1	0	1	75	20	0	7	102	-66	36
2013-2014	0	0	0	82	0	0	3	85	-79	6
Average	1	0	1	76	22	1	3	102	-71	31









MBR0065 Page 1 of 1 9/2/2014 12:29:51PM